SIEMENS

Product data sheet

3VA2025-5HM32-0AA0



CIRCUIT BREAKER 3VA2 IEC FRAME 100 BREAKING CAPACITY CLASS M ICU=55KA @ 415 V 3POLE, LINE PROTECTION ETU330, LIG, IN=25A OVERLOAD PROTECTION IR=10A ...25A SHORT CIRCUIT PROTECTION II=1,5...12 X IN GROUNDFAULTPROTECTION IG=0,2... 1 X IN, TG=0,1/0,3MS BUSBAR CONNECTION

Similar to image

General technical data:		
product brand name		SENTRON
Product designation		Molded Case Circuit Breakers
Acceptability for application		system protection
Design of the product		Line Protection
Product function		
communication function		No
other measurement function		No
Product component / display		No
Design of the overcurrent release		ETU330
Protective function of the overcurrent release		LIG
Product property / for zero conductors / up/downgradable / short-circuit and overload protection		No
Continuous current / rated value	А	25
Operating voltage		
• at 50/60 Hz / for AC / rated value	V	690
Insulation voltage / rated value	V	800
Number of poles		3
Active power loss / maximum	W	13.5

Switching capacity class of the circuit breaker		Μ
Protection class IP / on the front		 IP40
Motor rating data:		
Product function / phase disturbance recognition		No
Schaltvermögen:		
Breaking capacity limit short-circuit current (lcu)		
• at 240 V / rated value	kA	85
• at 415 V / rated value	kA	55
• at 690 V / rated value	kA	2
Breaking capacity operating short-circuit current (Ics)		
• at 240 V / rated value	kA	85
• at 415 V / rated value	kA	55
• at 690 V / rated value	kA	2
Ultimate short-circuit current making capacity (Icm)		
• at 240 V / rated value	kA	187
• at 415 V / rated value	kA	121
• at 690 V / rated value	kA	3
Overcurrent Release:		
Adjustable response current		
• of the current-dependent overload release	А	0.4 1
• of the non-delayed short-circuit release / initial value	А	1.5
Settable current response value / of I-trip / end value	А	12
with standard characteristic	А	0.6 1
with standard characteristic	S	0.1 0.3
Connections:		
Design of the electrical connection		
for main current circuit		Lug Terminal
Control circuit:		
Number of changeover contacts		
for auxiliary contacts		0
Product component		
undervoltage release mechanism		No
Voltage trigger		No
 undervoltage release with leading contact 		No
trip indicator		No
Manufacturer article number		
• 3 of the integrated auxiliary switch /alarm switch		

• of integrated a	auxiliary trip
-------------------	----------------

of integrated auxiliary trip				
Ambient conditions:				
Ambient temperature				
during operating	°C	-25 +70		
during storage	°C	-40 +80		
Dimensions and weights:				
Width	mm	105		
Height	mm	181		
Depth	mm	107		
Net weight	g	2,280		
Lebensdauer:				
Mechanical operating cycles as operating time / typical		20,000		

Q

Reference code / according to DIN EN 61346-2

Certificates/approvals:

Declaration of Conformity

Further information:

Information- and Downloadcenter (Catalogs, Brochures,...)

http://www.siemens.com/lowvoltage/catalogs

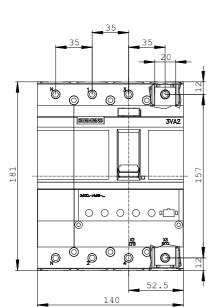
Industry Mall (Online ordering system)

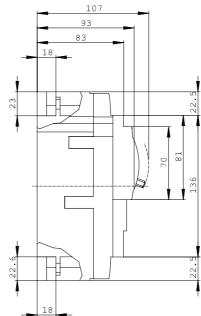
https://eb.automation.siemens.com/mall/en/WW/Catalog/Product/3VA2025-5HM32-0AA0

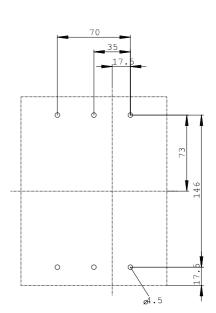
Service&Support (Manuals, Certificates, Characteristics, FAQs,...) http://support.automation.siemens.com/WW/view/en/3VA2025-5HM32-0AA0/all

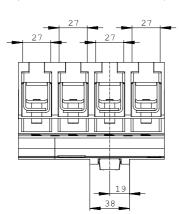
Image database (product images, 2D dimension drawings, 3D models, device circuit diagrams, ...) http://www.automation.siemens.com/bilddb/cax_en.aspx?mlfb=3VA2025-5HM32-0AA0

CAx-Online-Generator http://www.siemens.com/cax









last change:

May 14, 2014