
# Data sheet

Touch protection for power bus for ET 200SP motor starter containing 10 units



## Figure similar

Product category	Accessories
Product designation	Infeed bus cover
Design of the product	For ET 200SP
Product type designation	Infeed bus cover

General technical data		
Product function	Zubehör	
Degree of pollution	2	
Protection class IP	IP20	
Shock resistance	6g / 11 ms	
Vibration resistance	15 mm to 6 Hz; 2g to 500 Hz	

Installation/ mounting/ dimensions	
Mounting position	vertical, horizontal, flat
Mounting type	pluggable on BaseUnit
Height	47 mm
Width	8 mm
Depth	21 mm

#### Ambient conditions

### Ambient temperature

• during operation

• during storage

• during transport

-25 ... +60 °C

-40 ... +70 °C

-40 ... +70 °C

## Certificates/approvals

**General Product Approval** 

Declaration of Conformity

Test Certificates Shipping Approval









Type Test
Certificates/Test
Report



Shipping Approval other

Confirmation

Lloyd's Register

LRS

## Further information

Information- and Downloadcenter (Catalogs, Brochures,...)

http://www.siemens.com/industrial-controls/catalogs

Industry Mall (Online ordering system)

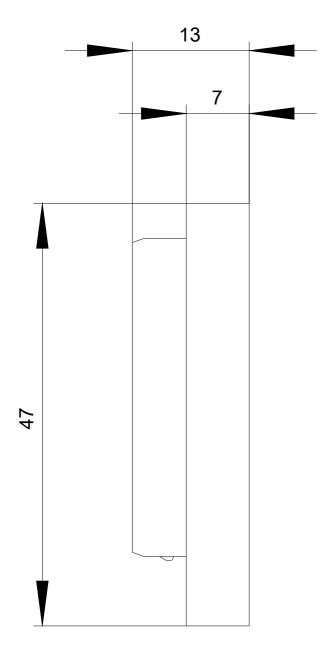
https://mall.industry.siemens.com/mall/en/en/Catalog/product?mlfb=3RK1908-1DA00-2BP0

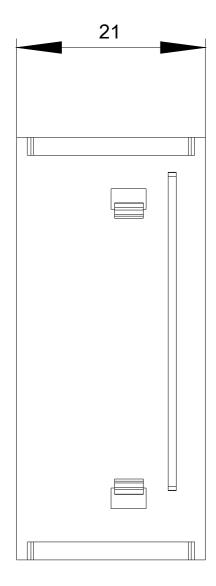
Cax online generator

http://support.automation.siemens.com/WW/CAXorder/default.aspx?lang=en&mlfb=3RK1908-1DA00-2BP0

Service&Support (Manuals, Certificates, Characteristics, FAQs,...) https://support.industry.siemens.com/cs/ww/en/ps/3RK1908-1DA00-2BP0

Image database (product images, 2D dimension drawings, 3D models, device circuit diagrams, EPLAN macros, ...) http://www.automation.siemens.com/bilddb/cax\_de.aspx?mlfb=3RK1908-1DA00-2BP0&lang=en





last modified: 10/06/2017